

Engage · Empower · Enable

South LAC Community Engagement

Beauchief & Greenhill • Gleadless Valley • Graves Park • Sharrow & Nether Edge


Contents

About our Engagement Activities	Section 1
Who we spoke with	Section 2
ች 'Feedback	Section 3
Key themes	Section 4

About Our Engagement Activities



About Our Engagement Activities



In Person Surveys / Conversations Led by 7 local VCFS organisations 665 responses

Local Businesses

Elected Members & LAC Team spoke to local businesses in Sharrow, Woodseats and Gleadless Valley

Online Citywide Survey

31st August to 31st October 2021 Paper copies also made available 976 responses

South LAC Public Meeting

Held in Gleadless Valley Methodist Church

Drop ins at Libraries

Supported by LAC Team

Sheffield Equality Partnership

Citywide targeted work with communities less likely to have their voice heard

About Our Engagement Activities



We have spoken with over 1,800 people so far......

Ward where respondents live (surveys only)

Beauchief & Greenhill 21% Gleadless Valley 26%

Graves Park 15% Sharrow & Nether Edge 37%

Who We Spoke With......

Sexual Orientation

7% respondents identified as lesbian, gay or bisexual

Gender Identity

1% respondents identified as trans (online survey only)

Ethnicity

White British **74%**Black, Asian, Ethnic
Minority **20%**White (Non - British) **3%**



Age

Under 20 **5%**

Working Age (20-50) **45%**

Age 50+



Religion/belief

34% no religion/belief3% Religious(online survey only)

Caring status

were unpaid carers

18% said they

19% have a disability or long term condition

Sex 36% Male 60% Female 1% Non Binary

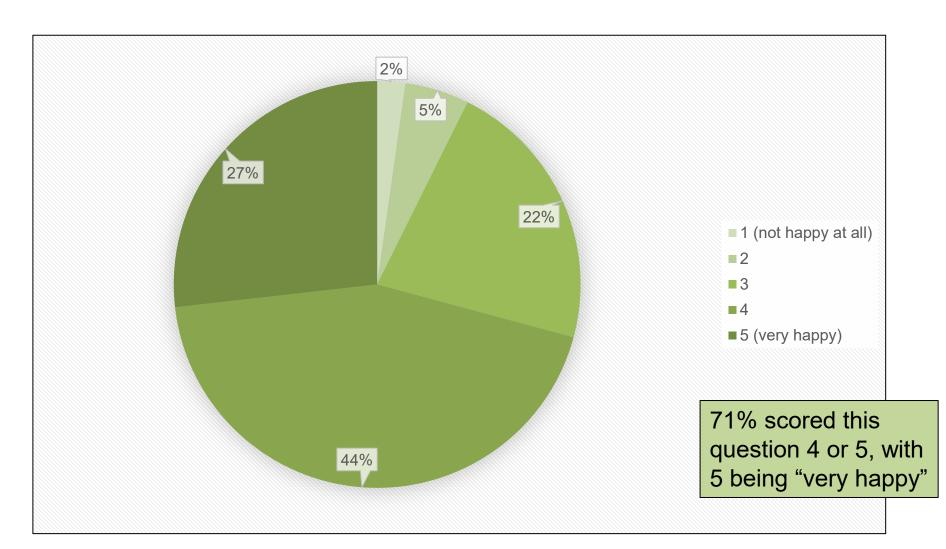
Tenure



77% are Homeowners
9% Rent from the council
1% Rent from other social
landlord
8% are Private Renting
2% living with family
(Online Survey only)

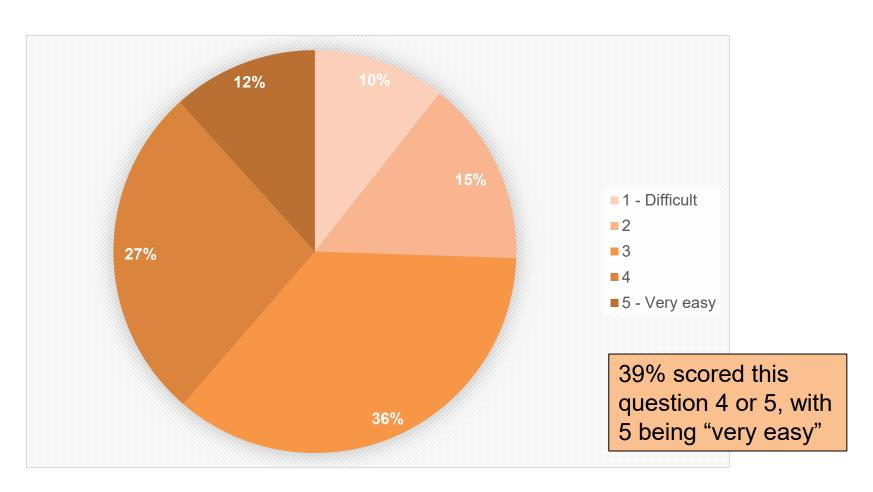
Feedback

How happy do you feel with your local area where you live?

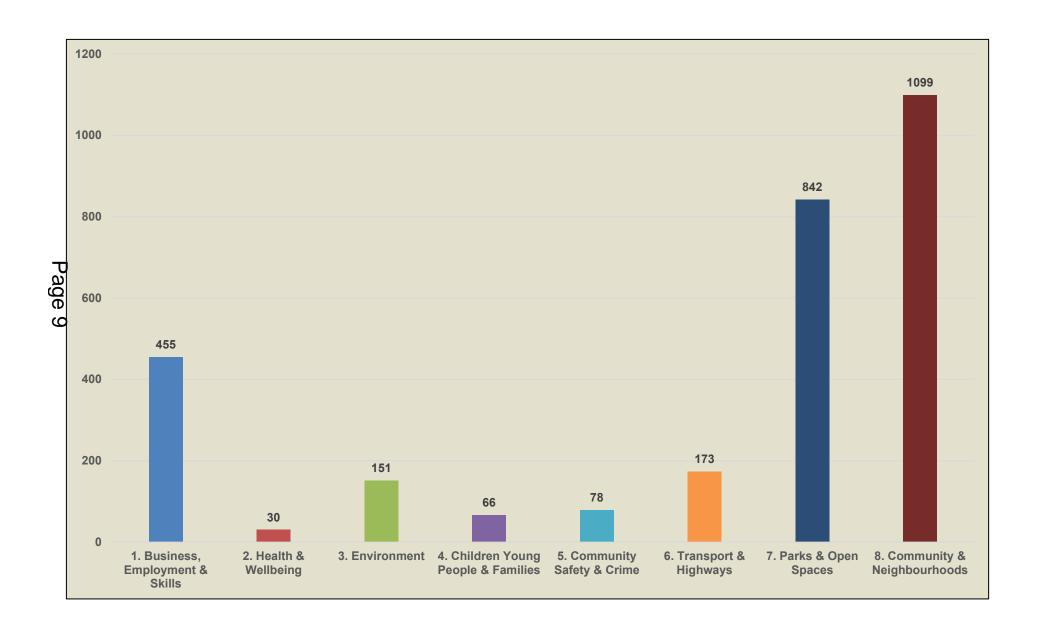


Page 7

How easy is it find out about news in your local area? e.g. events / activities



Feedback: Key Themes - Likes



Feedback: Key Themes - Likes



Sense of Community

Over 550 positive comments from people about their community, this included comments about community networks, diversity, neighbours and friends, family, community events and activities and community spirit

Crime & Community Safety

Over 70 comments about people feeling safe in their area or it having low crime levels.

Environment

Over 100 people commented that they liked the trees and street trees.

Public Transport

Over 100 comments in relation to buses and also trams and train in terms of proximity and routes.

Parks & Open Spaces

Over 280 comments about parks, including quality and location, with lots of mentions of Graves, Meersbrook and also Millhouses Parks.

Feedback: Key Themes - Likes



Local Shopping Centres & Businesses

Over 400 people commented on their local shopping area and the types of business, comments included around the number of independent businesses, diversity and proximity of shops, good pubs and restaurants and cafes.

age 1

Local Community

Over 450 comments in relation to local amenities and where people live, their home and also having access to quiet spaces.

Public Transport

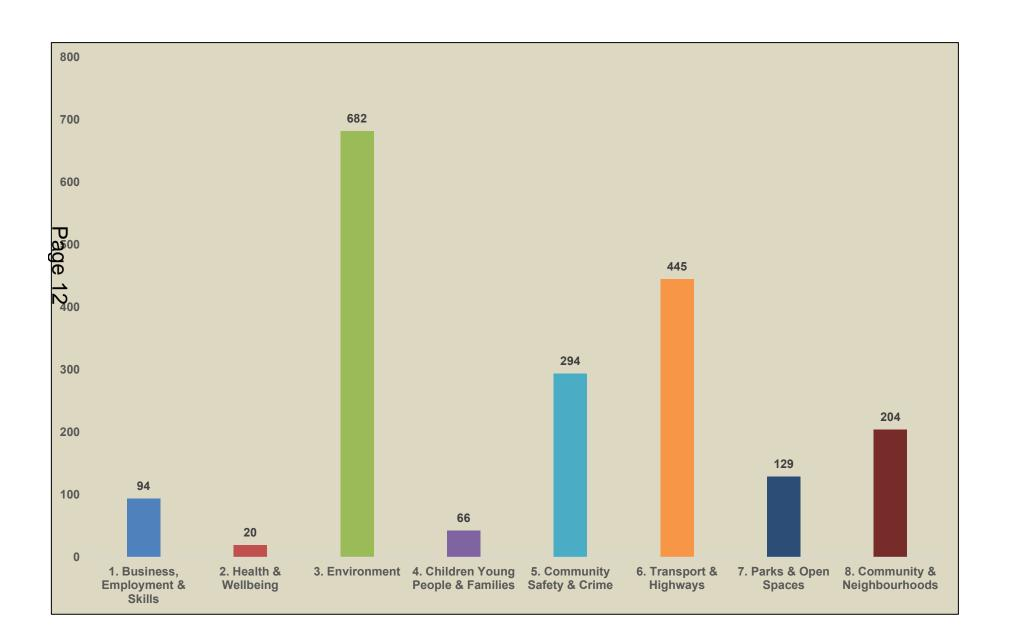
Over 100 comments in relation to buses and also trams and trains in terms of proximity and routes.

Good Local Schools

Over 50 comments about local schools, people commented on the quality of schools and also their proximity.

Parks & Open Spaces

Over 430 comments about green and open spaces, including local woodlands and the proximity of the countryside / Peak District.



Environment

Top concerns raised in order of priority:

- Litter
- Trees (inc. maintenance / replanting)
- Street Cleaning & Maintenance
- Climate / Clean Air / Carbon
- ⊋ Footprint
- Street scene Footpaths & Lighting
- ಕ್ Bins (residential / commercial)
- Dog Fouling

Litter was the most prominent issue with over 130 comments.



Transport & Highways

Top concerns raised in order of priority:

- Parking
- Traffic Calming
- Public Transport Tram, Train, Bus etc.
- Speeding
- Cycle Routes
- Potholes / resurfacing
- Active Travel Running / Walking etc

Parking and traffic calming both received over 200 comments, with public transport receiving over 170 comments and speeding over 120.



ত্ত্বি Crime & Community Safety বি op concerns raised in order of ফ্লাority:

- Crime
- Police Presence & Patrol
- ASB
- Off-Road Bikes

Crime was the most prominent concern with over 70 comments followed by Police Presence & Patrol with over 50.

Community & Neighbourhoods

Top concerns raised in order of priority:

- Lack of Local Amenities
- Community & Voluntary Groups (more activities)
- Community / Neighbourhood (ASB / Housing stock)
- Lack of Community Assets / facilities
- More festivals / Celebrations & Community Days

Lack of local amenities was the most prominent concern with over 30 comments.

Parks & Open Spaces

Top concerns raised in order of priority:

- Parks
- Playgrounds & Play Areas
- Green & Open Spaces

Both parks and playgrounds and play areas received over 30 comments.

15

Children, Young People & Families

Top concerns raised in order of priority:

- Youth Clubs, Activities & Provision
- Family Activities & Groups

Youth clubs, activities and provision received over 50 comments



Business, Employment & Skills

Top concerns raised in order of priority: Type of Shops & Businesses (increase independent shops / diversity)

- Business and Economy (including local shopping offer)
- Empty shops
- Training, Skills & Jobs

Type of Shops & Businesses received over 40 comments

Emerging Themes Based on our Engagement



Environment



Transport & Highways



Community Safety & Crime



Community & Neighbourhoods



Parks & Open Space



Business, Employment & Skills

Some Considerations & Caveats

- Sample size it is still a small sample of the South LAC population
- Underrepresentation Some neighbourhoods and groups unrepresented e.g. those who don't own their own home
- → Gaps some very important issues are less prevalent through this engagement e.g. health and wellbeing, children and young people, poverty
 - Variance there is some very significant variance across areas / neighbourhoods
 - Evidence what else do we know?



This page is intentionally left blank